
Stopping and positioning modules for automation technology

Product overview - 2023



Electric stoppers for every requirement



Extensive product family:

Electric stoppers with highest efficiency

Electrically driven stoppers provide numerous advantages:

- more than 70 % higher efficiency (compared to pneumatic systems)
- low operating costs
- minimal installation expenditure
- integrated sensors
- simple control of material flow
- low noise

Wörner electric stoppers are engineered to meet the requirements of a vast range of industries, with a proven track record in countless industrial automation applications.

Transport speed, pallet weight and robustness parameters determine the selection of the suitable Wörner component.



You will find the stoppers of the proven ELD line starting on page 18.

Electric stoppers in a new variety







ELD-70



ELD-140



ELD-195




ELD-660



ELD-430

Damping, stopping, positioning: The right solution for every requirement



From a simple workshop ...

The success story of our stoppers is based on the brilliant idea of the creative mind Helmut Wörner. The technology was patented in Germany 1990, from there the triumph takes its course: Within Europe and soon also internationally.

Today, Wörner stoppers are wellknown around the globe. They are in fact a synonym for precision, durability and a safe investment.



The first industrial stopper, the Wörner Delta "SDEH-5000" (1986)

... to an international specialist for leading-edge stoppers

Wörner's product portfolio covers more than 2.500 components: stoppers, angle dampers, index cylinders and anti-bounce stops are successfully applied in all conventional assembly and conveyor systems in a large variety of industrial sectors.

Experience grown over decades, excellent industry know-how and a modern, highly specialized machine park guarantee that even unusual customer demands can be satisfied.








New, custom solutions through close collaboration

We welcome the chance to put our skills to the test with special tasks: The Wörner expert team generates solutions for any requirement - either from the existing product range of standard products or by designing a tailor-made solution in close cooperation with the customer.



Uncompromising quality and performance


Wörner products "Made in Germany" ...

Wörner has always been committed to an effective quality management system.

The entire Wörner staff is dedicated to achieve our most important goals: providing top performance for the highest quality of all products and services, achieving greatest customer satisfaction and ensuring competitiveness.



Component coordinate-measuring



Electrical stopper assembly

... successfully applied all over the world



Endurance testing

Wörner's quality and environmental management systems are successfully certified in accordance to the international standards DIN ISO 9001 and ISO 14001. When developing new products, they have to pass extensive endurance

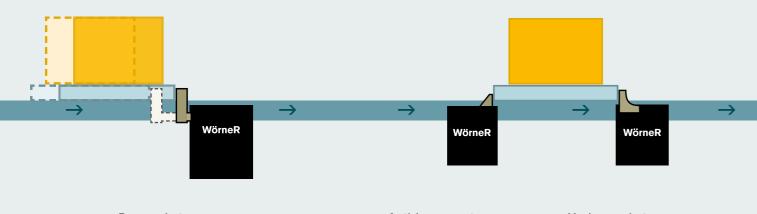
tests. After assembly, every single unit goes through a final inspection.

Before any component leaves the factory, it is carefully packed. Through the international distribution network, Wörner products and services are available world wide.

WörneR

Packaging and shipping

Wörner components for automated assembly, handling and manufacturing



Damped stoppers

For shock-sensitive, fragile parts.
Pallets are gently decelerated as they arrive so that workpieces reach their final position without rebound.

Anti-bounce stops

Anti-bounce stops hold the pallet loaded with individual parts in position with absolute precision to prevent any rebound.

Undamped stoppers

The tough, economical basic design. Suitable for use wherever one or more pallets are to be accumulated at a defined position.

Index cylinders

These guarantee precise vertical lifting of pallets and are ideal for rapid positioning tasks. The workpiece can be processed without vibration.

Angle dampers

Angle dampers are the preferred solution for changes of direction during the conveying of shock-sensitive or fragile parts.

Workpiece Pallet

Pallet (for workpiece)

Conveyor system (e.g. belt, chain, roller conveyor)

Product overview



The easy way to find the right product:

First of all, choose the **product family** and **product group**.

Then look for the corresponding **basic product** in the relevant table.

You can find the right **product variant** for your system using the data sheet associated with each basic product.

Please also refer to the technical explanations on pages 32/33.

The name of the product variant also serves as its order code (see notes on page 34).

If you need help identifying the variant you need, just get in touch with our service hotline:

Phone: +49 711 601 609 0 E-mail: sales@woerner-gmbh.com

You can always find the latest information on our portfolio at **www.woerner-gmbh.com/en/**Our website now also has a convenient search function to help you find the right product. Please feel free to try it out!

A Wörner core competence:

Custom solutions based on customer requirements

In addition to our proven standard products, we offer a variety of custom-built special solutions. You will find examples of these on the following pages under "Custom-built ...".

Just contact us if your project involves special requirements and requires a specific solution!

Product family	Product group		Page
Stoppers Stopping and clearing	Pneumatic undamped stoppers Pneumatic damped stoppers Electric undamped stoppers Electric damped stoppers Pneumatic damped stoppers Pneumatic damped stoppers for roller systems Accelleration Units Displacement Stops	D0/PNU DBS/PND DEL0/ELU DEL/ELD DBSR DAU DDU/DDS	10 13 18 19 22 24 25
Angle dampers Stopping with change of direction	Pneumatic/electric angle dampers	DBSQ/ELDQ	26
Index cylinders Raising and positioning	Pneumatic index cylinders	DI/DIA	28
Anti-bounce stops Preventing rebound	Pneumatic/electric anti-bounce stops	DR/DRP/DRE PNR/PNRP DR-R	29

Accessories

Adapting products and extending their functionality



Pneumatic undamped stoppers

Basic product	Loweringst	Damping st	nat. propeli		pication* Weight	Variant's		Basic product	Lowering strok	e Pamping str	oke nax.propalii	Scope of an	plication* Weight	Valiants
D0-70	7 mm	n/a	48 N	12	70 kg 50 25 12 7 4	EW/DW H/K I/E custspec. solutions var. access.	PN	PNU-395	9 mm	n/a	275 N	06 m/min 09 12 18 24 30 36	400 kg 300 250 200 110 65 50	EW U custspec. solutions var. access.
D0-120	9 mm	n/a	82 N	12	120 kg 100 100 100 50 30 20	EW/DW H/K I/E custspec. solutions var. access.		D0-400	9 mm 15 mm 25 mm 40 mm	n/a	275 N	06 m/min 09 12 18 24 30 36	400 kg 300 250 200 110 65 50	EW/DW H/H2/K E G/V/KE custspec. solutions var. access.
D0-140	8 mm	n/a	96 N	12	140 kg 120 100 100 50 30 25	EW/DW H/K I custspec. solutions var. access.		D0-400-R	9 mm	n/a	275 N	06 m/min 09 12 18 24 30 36	400 kg 300 250 200 110 65 50	EW/DW rustproof custspec. solutions var. access.
D0-200	13 mm	n/a	206 N**	12	200 kg** 150 ** 120 ** 100 ** 60 **	EW/DW H/K E W50/W90 custspec. solutions var. access.		D0-810	10 mm 20 mm	n/a	549 N	12 18 24	810 kg 810 810 810 450 250	EW/DW H/K I/E G custspec. solutions var. access.
D0-300	50 mm	n/a	206 N		300 kg 225 125 60	DW H/K custspec. solutions								

EW single-acting DW double-acting H/H2 heat-resistant cold-resistant

I prepared for inductive position sensor

G/KE stop plate with thread /Elastomer stop plate E prepared for electronic V extended stop plate position sensor W50 tilted stop plate 50°

W90 tilted stop plate 90°

* All specifications given for a coefficient of friction of $\mu = 0.07$

35

20

15

24


30

36

** Scope of application depends on operating mode (EW/DW) and stop plate design (W50/W90), see data sheet

var. access.

Note: The scope of application for undamped stoppers is highly dependent on the conditions of use, in particular on the coefficient of friction between the conveyor equipment and pallet and on the rigidity of the conveyor. We can provide you with detailed technical advice when making your choice - just ask us!



Pneumatic damped stoppers

	Basic product	Lowering str	Damping str	nin.lnat.pro	pelling torce Scope of ac	pication* Weight	Valiants
	DBS-18	7 mm	10 mm	0.5 N 15 N	06 m/min 09 12 18 24 30 36	22 kg 20 13 7 4 3	EW/DW H/K I/E KU custspec. solutions var. access.
PNO	PND-67	8 mm	24 mm	2.5 N 100 N	06 m/min 09 12 18 24 30 36	65 kg 44 38 33 26 19	KI
	DBS-90	8 mm 13 mm	30 mm	2.5 N 100 N	06 m/min 09 12 18 24 30 36	90 kg 70 60 50 40 30 22	EW/DW RD H/K E/I KI/KU/KA/V S
	DBS-140	8 mm	30 mm	2.5 N 160 N	06 m/min 09 12 18 24 30 36	150 kg 140 100 80 50 40 30	EW/DW H/K E custspec. solutions var. access.

EW	single-acting
DW	double-acting
RD	reduced damping stroke
H/H2	heat-resistant
K	cold-resistant

I prepared for inductive position sensor
E prepared for electronic position sensor
KI tilt stop

KU plastic stop

KA plastic stop antistaticV extended stop plateS prepared for stop position sensing

^{*} All specifications given for a coefficient of friction of $\mu = 0.07$

Pneumatic damped stoppers

	Basic product	Lowerings	Damping st	roke nin.Inax.pr	Scope of ari	pication* Weight	V ariants		Basic product	Lowering at	Damping str	nin.lnat.pro	Reling force Scope of ass	plication* Weight	V ariants
0	DBS-150	15 mm	20 mm	3.5 N 103 N		170 kg 140 100 80 50 40 25	EW/DW H/K KI custspec. solutions var. access.		DBS-255	9 mm	38 mm	3.5 N 300 N	06 m/min 09 12 18 24 30	270 kg 220 160 110 60 40	EW/DW H/K E S19/S35 custspec. solutions var. access.
	DBS- 150-T4	11.5 mm	20 mm	3.5 N 103 N		150 kg 100 100 90 55 35 25	EW/DW H/K custspec. solutions var. access.		DBS-300	11 mm	24 mm	8.3 N 206 N		300 kg 270 250 225 140 95	EW/DW H/K I S custspec. solutions var. access.
e C	DBS-170	8 mm	27.5 mm	4 N 200 N		200 kg 160 145 90 55 40 30	EW/DW H/H2/K E KI/S19/S50 custspec. solutions var. access.		DBS-900	15 mm	45.7 mm	6 N 700 N	06 m/min 09 12 18 24 30 36	900 kg** 800 ** 730 ** 410 ** 250 ** 180 ** 90 **	EW/DW RD H/K KI/KU S custspec. solutions var. access.
	DBS-240	9 mm	24 mm	8 N 165 N	12 18	240 kg 220 200 180 110 70	EW/DW H/K KI/S20/S50/ S100 custspec. solutions var. access.	A A A	DBS-1150	15 mm	21 mm	30 N 700 N	09 m/min 12 18 24 30	700 kg** 750 ** 850 ** 550 ** 350 **	EW/DW KI/KU S custspec. solutions var. access.
	DBS-240-R	9 mm	24 mm	30 N 165 N	12 18	240 kg 220 200 180 110 70	EW/DW K rustproof custspec. solutions var. access.		DBS-2000	15 mm	25.4 mm	130 N 700 N	09	2000 kg** 1800 ** 1400 ** 1000 ** 600 ** 400 **	EW/DW H/K KI/KU S custspec. solutions var. access.

EW single-acting DW double-acting RD reduced damping stroke H/H2 heat-resistant cold-resistant

I prepared for inductive position sensor E prepared for electronic position sensor

KI tilt stop KU plastic stop

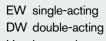
S19 steel stop, 19 mm wide S20 steel stop, 20 mm wide S21 steel stop, 21 mm wide S prepared for stop position sensing

S35 steel stop, 35 mm wide S50 steel stop, 50 mm wide S100 steel stop., 100 mm wide * All specifications given for a coefficient of friction of $\mu = 0.07$

** Exceptionally, these values apply at a coefficient of friction of $\mu = 0.02$

Pneumatic damped stoppers

Rasic product	Lowering extr	Damping st	nin.Inax.pr	Scope of at	polication* Weight	Variants.		Basic product	Lowering st	Damping stro	ke mir.lmax.pr	scope of as	pication* Weight	Variants.
DBS-3000	15 mm	46 mm	145 N 1800 N	12	3000 kg ** 2600 ** 2500 ** 2000 **	EW/DW MD S custspec. solutions var. access.		DBSST-35	7 mm	15.2 mm	1 N 29 N	06 m/min 09 12 18 24 30 36	42 kg 28 24 18 17 12	EW/DW H/K custspec. solutions var. access.
DBSS06-10	8 mm	6 mm	0.5 N 7 N	06 m/min 09 12 18 24 30	10 kg 5 5 4 5 1.5	EW/DW H/K KI/KU/KA I custspec. solutions var. access.		DBSST-130	7 mm	18.3 mm	2 N 90 N	06 m/min 09 12 18 24 30 36	130 kg 90 77 60 40 38 20	EW/DW H/K custspec. solutions var. access.
DBSS10-20	8 mm	10 mm	0.5 N 14 N	06 m/min 09 12 18 24 30	20 kg 10 8 6 3.5 2.5	EW/DW H/K KI/KU/KA, I clean room ISO cl. 5 custspec. var. access.	THE SERVICE STATES	DBSU-150	9 mm	22 mm	3.5 N 103 N	06 m/min 09 12 18 24 30 36	150 kg 100 100 90 55 35 25	EW/DW H/K KI custspec. solutions var. access.
DBSSI-20	8 mm	14 mm	1 N 14 N	06 m/min 09 12 18 24 30 36	20 kg 15 12 10 6 4 2.5	EW/DW H/K I custspec. solutions var. access.		DBSU-270	9 mm	25.5 mm	7 N 185 N	06 m/min 09 12 18 24 30 36	270 kg 220 200 180 110 70 50	EW/DW H/K E KI custspec. solutions var. access.



H heat-resistantK cold-resistant

I prepared for inductive position sensor

KI tilt stop

KU plastic stop
KA plastic stop
antistatic

S prepared for stop

position sensing

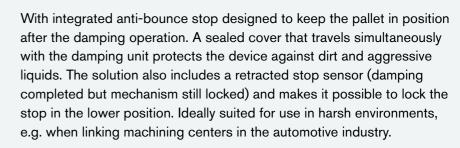
E prepared for electronic position sensor

* All specifications given for a coefficient of friction of $\mu = 0.07$

** Exceptionally, these values apply at a coefficient of friction of $\mu = 0.02$

Custom-built:

DBS-1100-15-EW-011





Electric undamped stoppers/ ■ **Rotary Switch**

Electric damped stoppers

	Basic product	Lowering str	Damping st	nin.lmax.pr	scope of appi	rcation*	V ajiani ^s		Basic product	Lowering str	Damping str	nin.lmax.pr	gelling force Scope of application* at Weight	V atiants
	DEL0-65	9 mm	n/a	- 65 N	12 5	65 kg 60 55 60	2x5-pin M12x1 plug KU R custspec. solutions var. access.	EL	ELD-40	7.5 mm	10 mm	0.4 N 45 N	06 m/min 40 kg 09 30 12 20 18 11 24 10 30 8 36 5	2x5-pin M12x1 plug KU custspec. solutions var. access.
	DEL0-120	14 mm	n/a	- 206 N	12 18 24	800 kg 40 80 35 20 13	2x5-pin M12x1 plug R custspec. solutions var. access.	EL	ELD-70	8 mm	13 mm	1.4 N 90 N	06 m/min 70 kg 09 45 12 40 18 29 24 15 30 10 36 7	2x5-pin M12x1 plug F KU custspec. solutions var. access.
Manuer Ma	ELU-20	7 mm	n/a	1 N 20 N	12	20 kg 2 7 3	1 x 4-pin M12 x1 plug KI custspec. solutions var. access.	EL EL	ELD-140	8 mm	15 mm	1.5 N 90 N	06 m/min 140 kg 09 120 12 75 18 45 24 28 30 17 36 12	2x5-pin M12x1 plug S KI/KU custspec. solutions var. access.
	ELU-30	7 mm	n/a	1.2 N 35 N	12	80 kg 5 9 4	1 x 4-pin M12 x1 plug KI custspec. solutions var. access.	EL	ELD-195	8 mm	20 mm	2.5 N 200 N	06 m/min 195 kg 09 170 12 150 18 80 24 50 30 35 36 25	2x5-pin M12x1 plug F KU custspec. solutions var. access.
	DELW Rotary Switch	n/a	n/a	n/a	n/a		2×5-pin M12×1 plug custspec. solutions var. access.	ELL	ELD-430	11 mm	25 mm	3.5 N 420 N	06 m/min 430 kg 09 340 12 280 18 180 24 120 30 90 36 50	2x5-pin M12x1 plug KU/KI custspec. solutions var. access.

KI tilt stopKU plastic stopS steel stop

R with spring resetF fast

^{*} All specifications given for a coefficient of friction of $\mu = 0.07$

Electric damped stoppers

	Basic product	Lowerings	Damping str	oke nin.lnax.pr	Scope of and	nica ^{tior*} Weight	V ajiants		Basic product	Lowering str	Damping stro	nin.lmax. pro	Pelling force Scope of apri	jication* Weight	V aliants
ELE	ELD-660	11 mm	20 mm	5 N 450 N	09 12	660 kg 600 450 250 130 90	2x5-pin M12x1 plug S KI/KU custspec. solutions var. access.		DEL-650	9.3 mm	16.1 mm	30 N 419 N	06 m/min 09 12 18 24 30	650 kg** 630 ** 470 ** 350 ** 250 ** 200 **	RC custspec. solutions var. access.
EL	ELD-1200	20 mm	25 mm	65 N 750 N	12 1	1350 kg** 1350 ** 1200 ** 700 **	3x5-pin M12x1 plug, custspec. solutions var. access.	Women Company of the	DEL-800	9.3 mm	20.2 mm	50 N 419 N	06 m/min 09 12 18 24 30	820 kg ** 790 ** 760 ** 640 ** 520 ** 340 **	RC custspec. solutions var. access.
	DEL-235	9.3 mm	16.1 mm	25 N 419 N	09 12 18	250 kg** 190 ** 180 ** 135 ** 110 ** 55 **	RC custspec. solutions var. access.		DEL-1100	9.3 mm	20.2 mm	65 N 419 N		1100 kg ** 1000 ** 850 ** 750 ** 500 **	RC custspec. solutions var. access.
	DEL-400	9.3 mm	16.1 mm	25 N 419 N	12 18 24	400 kg** 340 ** 330 ** 255 ** 190 ** 150 **	RC custspec. solutions var. access.		DEL-1800	9.3 mm	20.2 mm		12	1800 kg** 1700 ** 1550 ** 1000 ** 800 **	RC custspec. solutions var. access.
	DEL-630	8 mm	16 mm	32 N 250 N	12 4 18 3 24 1	650 kg ** 610 ** 450 ** 300 ** 190 **	custspec. solutions var. access.		DEL- 350-S2	8 mm	25 mm	80 N 200 N		400 kg 350 250	HS custspec. solutions var. access.

KI tilt stop

KU plastic stop S steel stop

RC manual remote control HS high speed

^{*} All specifications given for a coefficient of friction of μ = 0.07

^{**} Exceptionally, these values apply at a coefficient of friction of μ = 0.02

Pneumatic damped stoppers for roller systems

Basic product	Loweins	Jatroke Dampin	g stoke nin.lna	A propering to	g application	V aijanis		Rasic product	Loweringst	Damping atr	nin.lmax.pr	Scope of a	gphication* Weight	Variants
DBSR-30	8 mm	5.8 mm	3.5 N 21 N	06 m/min		EW/DW custspec. solutions var. access.		DBSR- 1000	15 mm	21 mm	41.3 N 618 N	09 m/mir 12 18 24 30	900 kg 750 550 250 180	EW/DW custspec. solutions var. access.
DBSR-270	15 mm	17 mm	10.3 N 185 N		270 kg 230 150 60 30 25 20	EW/DW S custspec. solutions var. access.	EL L	ELUR-65	10 mm	n/a	– 65 N	06 m/mir 09 12 18	65 kg 60 55 50	2x5-pin M12x1 plug, R custspec. solutions var. access.
DBSR-400	15 mm 25 mm	22 mm	10.3 N 275 N	12	400 kg 360 280 130 90 60 40	EW/DW custspec. solutions var. access.								
DBSR-550	15 mm 25 mm**	28 mm	10.3 N 850 N		550 kg 470 350	EW custspec. solutions								



EW single-acting DW double-acting

R spring return

DBSR-700

15 mm | 36.7 mm

18

24

30

09

12

18

24

30

10 N

190

120

85

580

470

230

145

108

06 m/min 700 kg

var. access.

EW/DW

cust.-spec.

solutions

var. access.



Custom-built:

DBSR-400-15-EW-004

The unit possesses an integrated anti-bounce stop designed to keep the pallet in position after the damping operation. It is also pre-assembled with pre-adjusted clamping holders designed for the installation of inductive sensors to determine the stop positions.

S prepared for stop position sensing

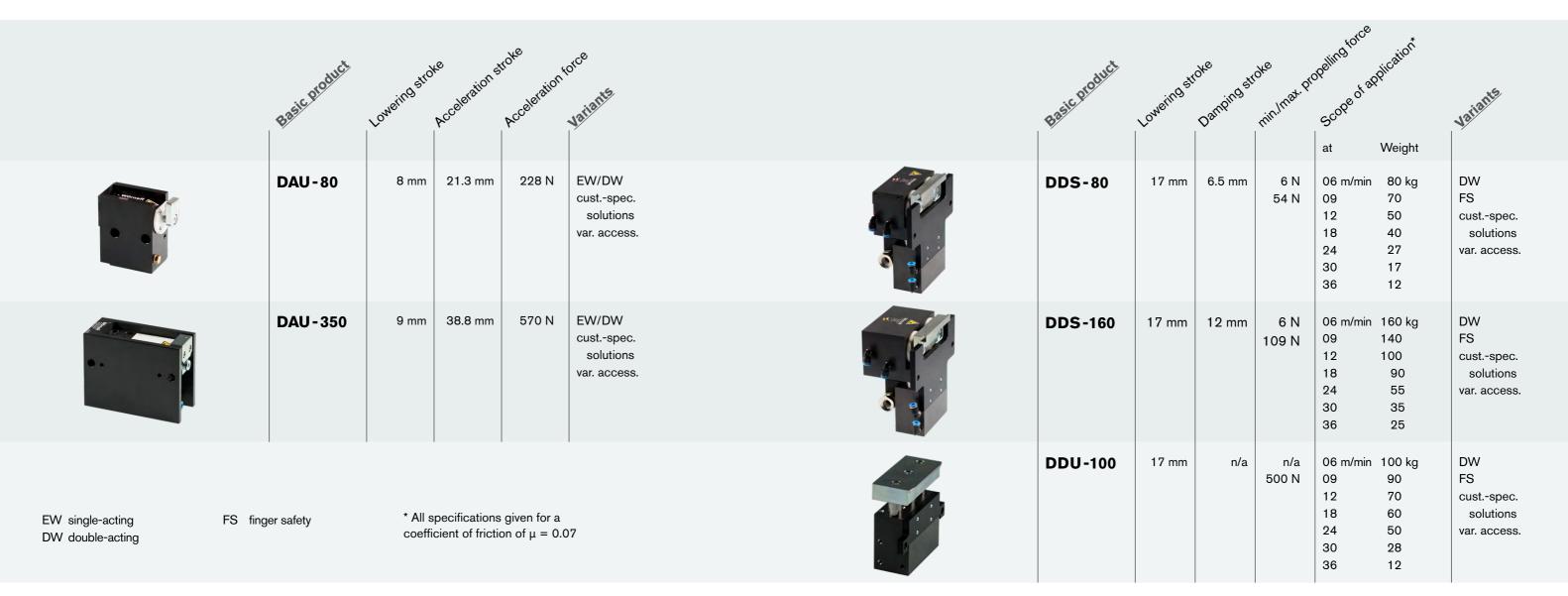
^{*} All specifications given for a coefficient of friction of μ = 0.07

^{**} Version with slightly restricted damping capacity

Acceleration Units

Displacement Stops

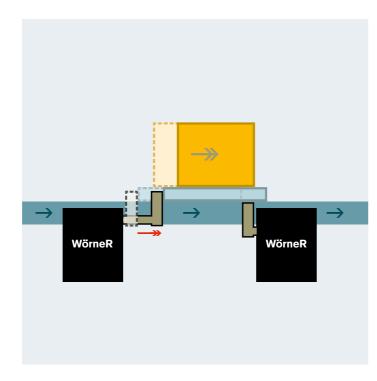




The acceleration unit ensures that the pallet leaves the stopping position more quickly so that the next cycle can start earlier. As soon as the stopper has lowered, the contact plate of the acceleration unit moves out and accelerates the pallet. (—»)

This procedure can lead to a reduction of cycle times by more than 1 second or by more than 40 %.


Acceleration units have a continuously adjustable extension speed and thus cover a wide range of applications.

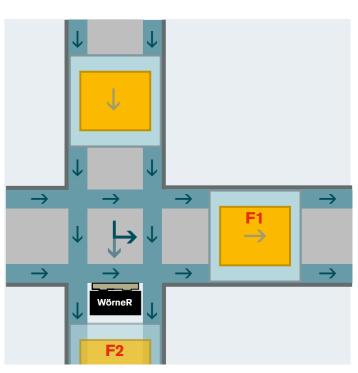


Displacement stops are integrated at a transverse section that connects more than two longitudinal sections. They take over transport control at line crossings and stop pallets e.g. on lifting transverse units. Thus the pallets can be transferred from a transverse to a longitudinal section. The displacement stop can perform different functions:

Function F1 "Stop pallet": This function is used when the pallet is to be transferred from a transverse section to the longitudinal section.

Function F2 "Continue pallet": This function is used if the pallet is to continue the cross transport at the line intersection.





Pneumatic/electric angle dampers

Basic product	Damping stroke	mir. propelling	Scope of appli	-ation* Weight	Variants		Basic product	Damping stroke	min. Propelling	Scope of appli	gation* Weight	Variants
DBSQ-15	7 mm	0.2 N	06 m/min 09 12 18 24 30 36	15 kg 10 9 7 6 4 3	H/K W/G custspec. solutions var. access.	9 11 ())	DBSQ-270	24 mm	6.9 N	06 m/min 09 12 18 24 30 36	270 kg 220 200 180 110 70 50	H/K custspec. solutions var. access.
DBSQ- 20/60	21.5 mm	0.7 N	06 m/min 09 12 18 24 30 36	60 kg 40 35 30 24 18	H/K W/KU/KA custspec. solutions var. access.		DBSQ-300	24 mm	6.9 N	06 m/min 09 12 18 24 30 36	300 kg 270 250 225 140 95 70	H/K custspec. solutions var. access.
DBSQ-65	23 mm	0.7 N	06 m/min 09 12 18 24 30 36	65 kg 43 37 32 25 19	W custspec. solutions var. access.	Tests of the second of the sec	DBSQ-400	23 mm	4.8 N	06 m/min 09 12 18 24 30 36	400 kg 280 240 140 100 60 40	H/K custspec. solutions var. access.
DBSQ- 150-T4	24 mm	3.4 N	06 m/min 09 12 18 24 30 36	150 kg 100 100 90 55 35 25	H/K custspec. solutions var. access.	ENTE CONTRACTOR OF THE PARTY OF	DBSQ- 1100	21 mm	27.5 N	09 m/min 12 18 24 30	1100 kg 1000 800 450 280	H/K custspec. solutions var. access.
DBSQ-170	29 mm	3.4 N	06 m/min 09 12 18 24 30 36	220 kg 190 160 150 90 50 40	H/K custspec. solutions var. access.	ELE	ELDQ-300	14.7 mm	6.9 N	06 m/min 09 12 18 24 30 36	300 kg 250 150 80 40 35 30	W custspec. solutions var. access.

H heat-resistantK cold-resistant

KU plastic stop

KA plastic stop antistatic

W angle stop

G straight stop

^{*} All specifications given for a coefficient of friction of $\mu = 0.07$

Index cylinders

Anti-bounce stops

WörneR

	Basic product	Stroke	€otce	max.lataralf	yaitants		Basic groduct	Stroke	Variants	Preferred application
The state of the s	DIA-495	31.0 mm	495 N	170 N	H I/E U custspec. solutions var. access.		DR	8 mm	custspec. solutions var. access.	compact all-rounder with many accessories
	DI-1050	31.5 mm	1050 N	170 N	H I/E custspec. solutions var. access.		DRP	8 mm	I/E EA ST custspec. solutions var. access.	compact all-rounder with many accessories
The control of the co	DIA-1050	31.5 mm	1050 N	170 N	H I/E custspec. solutions var. access.	EL EL	DRE	9 mm	custspec. solutions var. access.	all-rounder with electric lowering
	DI-2200- 25-001	25.0 mm	2200 N	240 N	Special variant		DR-R	8 mm	n/a	Suitable for dirty environments
							PNR	8 mm	n/a	low cost product, suitable for low pallet weights and propelling forces
		m-built: 60-15-007					PNRP	8 mm	n/a	low cost product, suitable for low pallet weights and propelling forces



This unit was designed as a round construction in contrast to our usual index cylinders. It is also equipped with an integrated cover.

- H heat-resistant
- I prepared for inductive position sensor
- E prepared for electronic position sensor
- U universall
 - can be used for all types of conveyor profiles
- A electronic sensor at stop
- ST Stopper

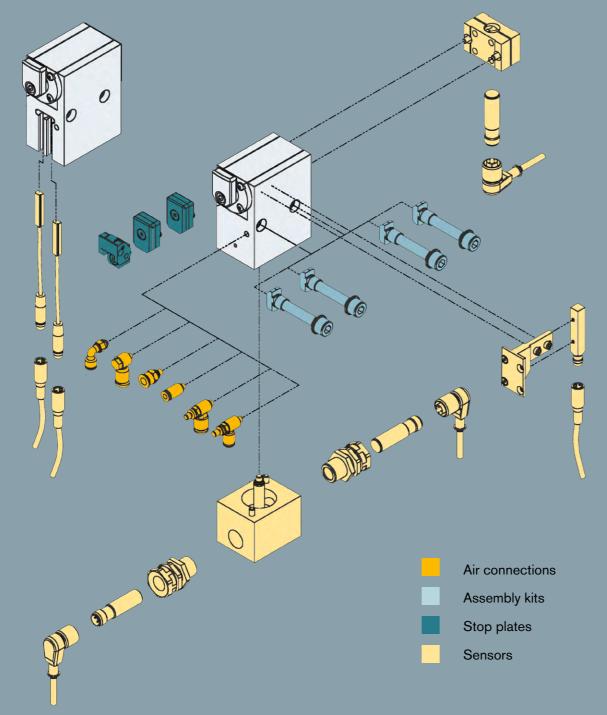
Accessories



Product-specific accessories

We offer an extensive range of accessories to accompany our products. For details, please refer to the relevant data sheets.

By way of example, the accessories illustrated here are for a pneumatically driven, damped stopper.



Product- independent accessories	Basic product	V atiants
Position sensor for pallet	DP	AU / AS custspec. solutions
Sensor bracket	DSA	H/K custspec. solutions
H heat-resistant K cold-resistant		

Calculation aid

AU bottom-mounted sensor AS side-mounted sensor

Maximum pallet weight as a function of friction coefficient and conveying speed

You want to know the max. pallet weight for a different conveying speed and/or a different coefficient of friction?

Then you can easily determine the max. pallet weight for your application using the calculation aid at **www.woerner-gmbh.com/support.**

Or simply contact our service hotline directly at:

Telefon: +497116016090

E-Mail: sales@woerner-gmbh.com

Technical explanations

Basic function: Lowering

Propelling force F_R

The propelling force F_R is the friction force between the conveyor equipment and the pallet. It is a function of the coefficient of friction μ , the weight of the pallet m and acceleration due to gravity g:

$$F_{R} = \mu \cdot m \cdot g$$

If more than one pallet has been accumulated than the number of pallets n must also be considered:

$$F_p = n \cdot \mu \cdot m \cdot g$$

The coefficient of friction μ is a function of the friction between the conveyor equipment and the pallet.

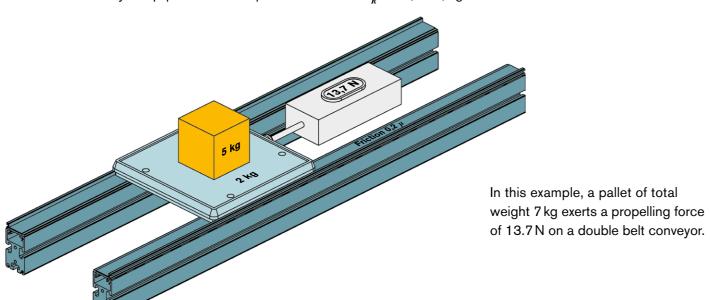
Examples for the coefficient of friction:

Belt/band: $\mu = 0.2 \text{ to } 0.3$ Plastic modular belt: $\mu = 0.3 \text{ to } 0.5$ Accumulation roller chain: $\mu = 0.01 \text{ to } 0.03$

Example calculation:

$$m_{\text{workpiece}} = 5 \text{ kg}$$
 $m_{\text{pallet}} = 2 \text{ kg}$
 $\mu = 0.2$
 $g = 9.81 \text{ m/s}^2$

 $F_n = (5+2) \text{kg} \cdot 0.2 \cdot 9.81 \text{ m/s}^2 = 13.7 \text{ N}$



The product brochure and data sheets indicate the maximum propelling force against which the stopper can reliably lower during long-term operation. The propelling force in your system must be less than the specified value.

Example for DBS-90:

(Value given for coefficient of friction μ = 0.07): Maximum propelling force 100 N Please note that other pallet weights can be reliably lowered at different coefficients of friction. Using the formula above, you can easily convert the maximum propelling force specified by us for other coefficients of friction.

We would be happy to advise you - just contact us!

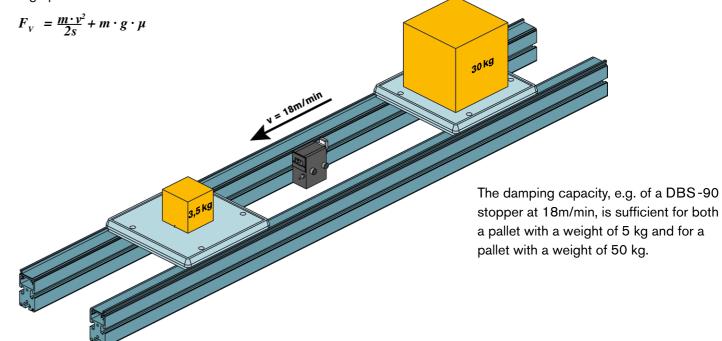
Basic function: Stopping

Deceleration force F_v

(by way of example for damped stopper)

The deceleration force F_v is required to slow the pallet down to a halt and dissipate the kinetic energy stored in the pallet. It consists of the damping force (at conveyor speed v and damping stroke s) and the propelling force, which continues to have an effect even during the damping operation:

The scope of application of the various stoppers is indicated in the product brochure and data sheets. Using these tables, it is easy to determine whether the intended stopper is able to damp the expected pallet weight at your required conveyor speed.



Example for DBS-90

(Values given for coefficient of friction $\mu = 0.07$):

Conveyor speed	Pallet weight
06 m/min	90 kg
09 m/min	70 kg
24 m/min	60 kg
12 m/min	50 kg
18 m/min	40 kg
30 m/min	30 kg
36 m/min	22 kg

Please note that other combinations of the conveyor speed and pallet weight parameters are possible, or may indeed be required, at different coefficients of friction. This is true, in particular, when the propelling force accounts for a high proportion of the deceleration force, i.e. in systems with high levels of friction.

You can obtain an initial approximation of these values using the formula above.

We would be happy to advise you - just contact us!

Overview of the Wörner product system

Damping, stopping and positioning modules Product portfolio for automation technology **Product families Stoppers** Angle dampers Index cylinders Anti-bounce stops damped Displaceundamped damped undamped damped Acceleration **Product groups** for roller pneumatic pneumatic electric electric Units ment Stops systems Basic products 1 by scope of application, e.g. D0-400, DBS-90, ELU-30-KI, DEL-60, DBSR-550 Product variants² e.g. in terms of lowering stroke, operating principle, stop, sensors, etc.

- The basic products differ in their scope of application, primarily in terms of the maximum pallet weight that can be stopped.
- ² The product variants i.e. the products that can be ordered are determined by selecting the required technical characteristics, for example in terms of lowering stroke, function, temperature range or stop design.

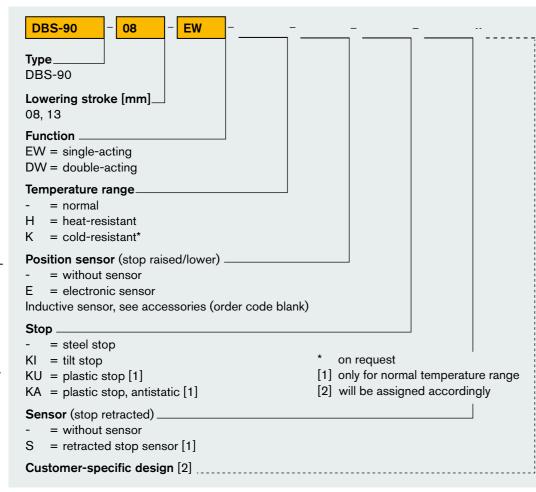
Order code

You can identify the product variant that is right for your application by consulting the relevant basic product data sheet.

You can choose between the variants defined there, for example on the basis of the lowering stroke, function, temperature range or stop design.

We would be delighted to assist you in choosing your product variant or by developing a custom product tailor-made for your application.

The example opposite illustrates the composition of the order code for a pneumatically driven, damped stopper of type DBS-90.



Glossary

Acceleration unit

The acceleration unit ensures that the pallet leaves the machining station more quickly so that the next machining cycle can start earlier.

Air consumption

A unit's compressed air consumption expressed in litres per work cycle, usually at a working pressure of 6 bar.

Angle damper

For stopping with change of direction. Preferred solution for changes of direction during the conveying of shock-sensitive or fragile parts.

Anti-bounce stop

For preventing rebound. Holds the pallet loaded with individual parts in position with absolute precision to prevent any rebound. Used in particular in combination with undamped stoppers.

Basic product

Standard products that are differentiated according to area of application (essentially according to the maximum pallet mass to be stopped) and serve as the basis for individual product variants.

Coefficient of friction

Designates the friction between the conveyor equipment and pallet. Important for the design of the stopping point because both the damping and the lowering capacity depend on the friction.

Conveyor speed

Speed at which the pallet is transported.

Damping stroke

Distance travelled by the stop when decelerating the pallet. The length of the damping stroke is important for the stopper's damping capacity.

Deceleration force

Required to slow the pallet down to a halt and dissipate the kinetic energy stored in the pallet. It consists of the damping force and the propelling force, which continues to have an effect even during the damping operation.

Double-acting

Both the lowering and the raising of the stop (into the locked position) are pneumatically or electrically driven movements. Advantages: closed pneumatic system, higher lowering forces as no spring force has to be overcome.

Electronic sensor

Electronic, non-contact sensor system for the detection of certain stop positions.

Friction

Force required to set a stationary body in motion or to continue to move a moving body in a constant way. Is a function of the coefficient of friction and weight of the body.

Index cylinder

For raising and positioning. Guarantees precise positioning and vertical lifting of the pallet and is ideal for rapid positioning tasks. The workpiece can be processed without vibration.

Inductive sensor

Inductive, non-contact sensor system for the detection of certain stop positions.

Lowering stroke

Distance travelled by the stop to clear and lock (lower or raise) the pallet.

Operating pressure

Working pressure of the pneumatic system. Specifications in data sheets (for the lowering force, for example) usually refer to a operating pressure of 6 bar.

Order code

The order code reflects the composition of a product variant and uniquely identifies this. It is possible to order directly from Wörner using this code.

Pallet weight

Weight of the pallet and/or the workpiece.

Position sensor

Accessory available for many stopper models. Can be used to determine the position of the stop. For full functionality, further accessories are required (proximity switch, for example).

Product variant

Variant derived from a basic product (for example in terms of lowering stroke, function, temperature range or stop design). The name of the product variant corresponds to the order code that can be used to order the unit from Wörner.

Propelling force

Friction force between the conveyor equipment and pallet. Is a function of the coefficient of friction, pallet weight and acceleration due to gravity.

Scope of application

Identifies a stopper's damping capacity. Table specifying the maximum pallet weight that can be stopped at different conveyor speeds.

Separating stop, damped

WörneR

For stopping and clearing pallets. For shock-sensitive, fragile parts. Pallets are gently decelerated as they arrive so that workpieces reach their final position without rebound. The forces transferred to the conveyor system are considerably reduced.

Separating stop, undamped

For stopping and clearing pallets. Tough, economical basic design. Suitable for use wherever one or more pallets are to be accumulated at a defined position.

Single-acting

Lowering is a pneumatically or electrically driven movement. By contrast, the stop is raised into the locking position by spring force. Benefits: Easier to control because, for example, only one pneumatic connection is needed. When no compressed air is supplied, the stopper always moves to the locked position (safety feature).

Stop

Component that stops the pallet. Available in a number of designs (plastic stop, steel stop, tilt stop, various dimensions). The combination of pallet and stop materials is an important factor determining the achievable lowering force.

Wörner worldwide



Contact us for more

We are committed to exceptional service and support.

If you should have any questions related to products, orders or shipments, or if you should require personal advice, simply contact our headquarter in Denkendorf. We will put you in touch with a representative who understands your needs.

Wörner Automatisierungstechnik GmbH

Rechbergstraße 50 73770 Denkendorf Germany

Tel. +49 711 601 609-0 Fax +49 711 601 609-10

sales@woerner-gmbh.com www.woerner-gmbh.com